





Research Objectives & Methodology



- A current and updated deep dive into the current status of those who lost jobs or were furloughed during the pandemic and have not returned to work; augments earlier polling conducted in May, 2021
- Probe further into a variety of areas of inquiry that can help us projectably quantify and profile:
 - Behaviors
 - Expectations
 - Attitudes
 - Motivations (or lack thereof) behind both the U-3 and U-6 unemployed
- Identify any meaningful differences across a variety of demographics and employment history traits.
- Look to shifts or trends from comparable earlier insights







Research Objectives & Methodology



METHODOLOGICAL SPECIFICS:

- 15 Minute Online Survey of those unemployed during the pandemic who have not returned to full time employment
- In Tab Final Sample of 529 American Adults; yields overall survey margin of error +/-4.3% at the 95% confidence level
 - Balanced across the four U.S. Census Regions and population densities
 - o 49% Female
 - Stable and Projectable bases quotated across age, prior total compensation, ethnicity, incidence of children at home, industry sector and educational attainment
 - For this wave of research, respondents over the age of 65 were excluded from the study





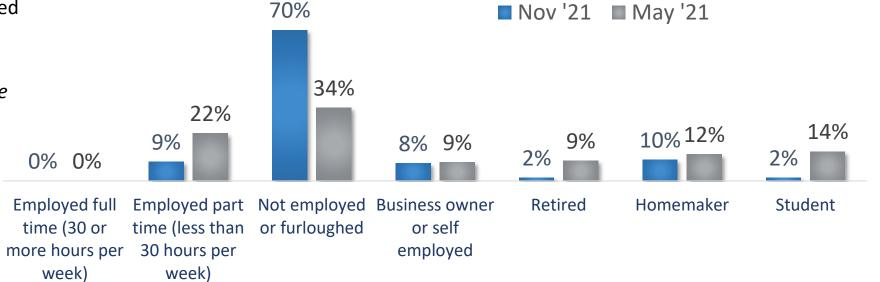




One in Five Have Altered Their Livelihoods

Of those losing their full time job during the pandemic:

- 9% are now working part time
- 8% have become self employed
- 2% have retired
- **Q.** How would you best describe your current work status?



- Those in the Western Census Region are less likely to have taken on part time employment
- 17% of those who last worked in the construction industry, now consider themselves to be self-employed or business owners







The Preponderance Earned Less Than \$50,000 Per Year

Q. What was your estimated total annual compensation including all wages, bonuses and tips?



- Note May data included respondents age 65+
- Average income of the COVID unemployed, fell from \$43k to \$37k



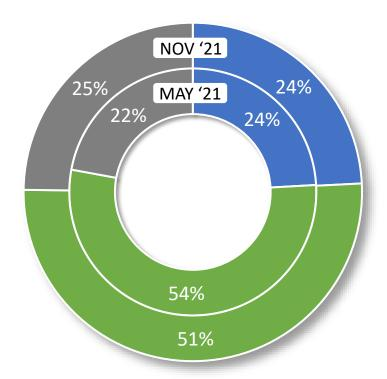




Those Losing Their Jobs Were Not Long Term Employees

Q. Approximately how long were you employed in your most recent full time job?

- Less than one year
- Between one and five years
- More than five years



Those More Likely to have been employed for shorter periods of time:

- Those living in Urban areas or cities
- Those earning \$50k or less per year
- Those previously employed in manufacturing
- Black and Hispanic Americans
- Those under age 35

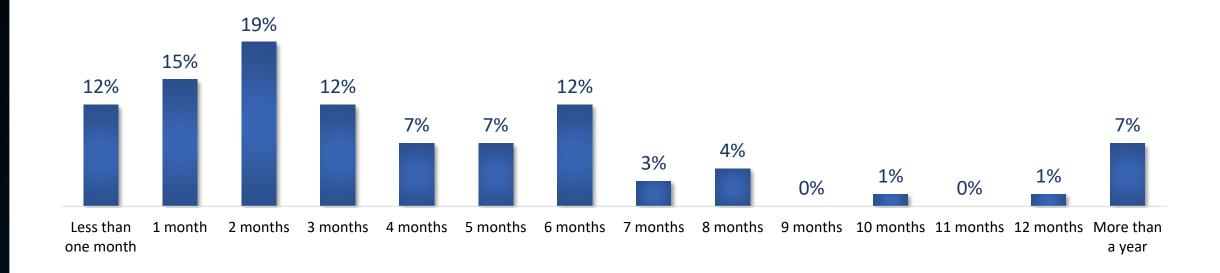






More Than One In Ten Have Left Multiple Jobs During the Pandemic

- 13% have switched jobs since April of 2020, only to have then left that job
- Q. For how long did you stay at your most recent job (Among those currently unemployed who have held multiple jobs since April 2020)?

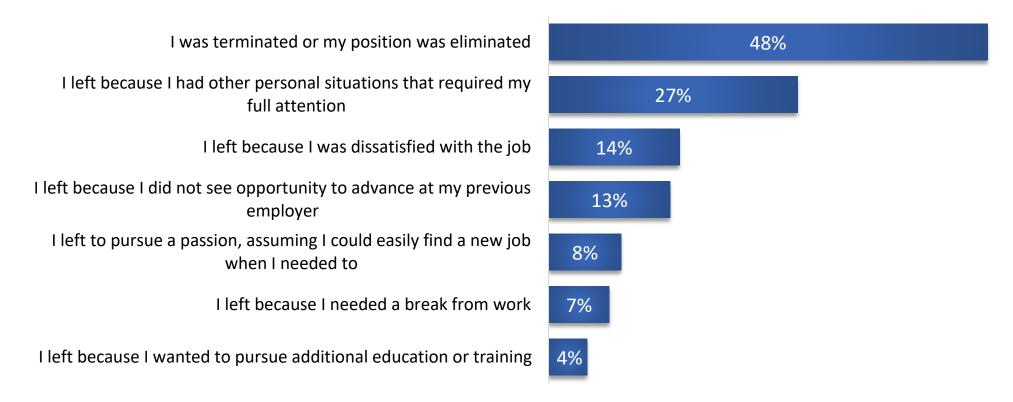







Nearly Half Were Terminated or Had Their Position Eliminated

Q. Why did you leave your most recent job?





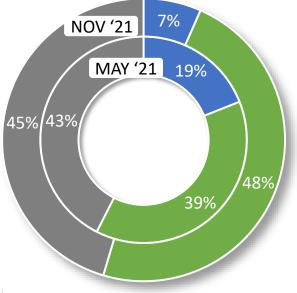


They are Significantly More Likely Than the Population at Large, to be Unvaccinated for COVID 19

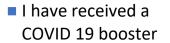
Q. Have you been partially vaccinated (one shot), totally vaccinated (both shots) or not at all vaccinated against COVID 19?



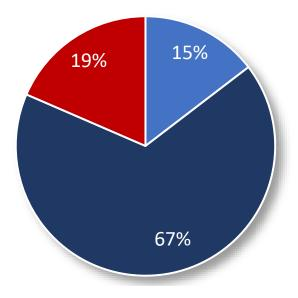
- Totally vaccinated
- Not at all vaccinated



Q. Have you received or do you plan to receive a booster for COVID 19? (Among those vaccinated)



- I plan to receive a COVID 19 booster
- I do not plan to receive a COVID 19 booster



Q. When do you plan to be vaccinated? (among unvaccinated)

Before the end of 2021, 13%

In 2022 or later, 20%

Never, 67%

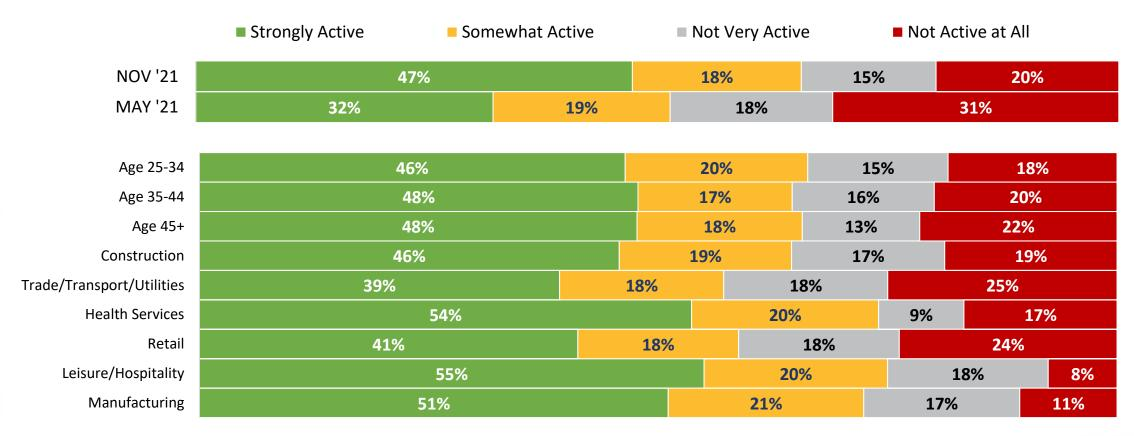






The Majority Aren't Actively Job Searching

Q. Please indicate how actively, if at all, are you searching for a new job.

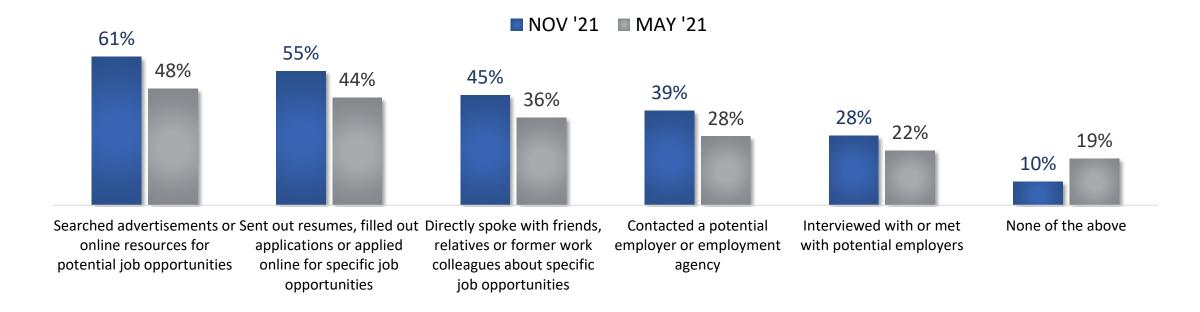






The Majority Aren't Actively Job Searching

Q. Please indicate which, if any of the following, you have done in the past three weeks.



• Only 4% of those currently unemployed and losing their job during the pandemic have turned down a job offer at any time since April 2020. This is down significantly from 13% in May





One In Ten of Those Not Actively Looking, Strongly Agree That Government Provided Benefits are Good Enough for Them

TOP 3 BOX RELEVANT



The money that I can collect through unemployment benefits and other government programs is reasonable enough that it's not worth looking for full time employment, right now.

I've been able to save enough money over recent years, that finding full time employment is less urgent for me, now.

I have been able to channel money from government assistance to help make ends meet

There are a lot of people who are Government aid packages during not looking for work because collecting unemployment benefits

the pandemic have incentivized programs like rent or mortgage they can do almost or just as well, people to not actively look for work.



A Current Snapshot of Those Unemployed During the COVID 19 Pandemic



| TOP 3 BOX RELEVANT | TOTAL | TOTAL | GENDER | | REGION | | | |
|---|-------|---------|--------|-------|-----------|-------|---------|------|
| TOP 3 DOX RELEVANT | | MAY '21 | Men | Women | Northeast | South | Midwest | West |
| I'm concerned about COVID 19 and do not wish to pursue employment until that threat is reduced. | 29% | 26% | 26% | 31% | 24% | 27% | 23% | 39% |
| I've been ill and my health has taken priority over looking for work. | 28% | 21% | 22% | 33% | 26% | 29% | 27% | 30% |
| My industry is still suffering from the effects of the pandemic, and there just aren't enough good jobs available. | 26% | 28% | 28% | 24% | 19% | 21% | 24% | 38% |
| The need to be home and care for children or others in my family has made it difficult or impossible to search for full time employment, right now. | 24% | 24% | 16% | 32% | 16% | 24% | 26% | 30% |
| Others in my family are making enough money now, that working full time is not as critical for me as it was before. | 23% | 23% | 17% | 28% | 15% | 23% | 27% | 26% |
| I've found that wages for my skills are not competitive, so I'm not anxious to go back until they increase. | 18% | 19% | 17% | 19% | 11% | 18% | 19% | 23% |
| I'm more focused on acquiring new skills, education or training before I re-enter the job market. | 17% | 23% | 16% | 18% | 15% | 17% | 18% | 19% |





| TOR 2 ROY RELEVANT | TOTAL | TOTAL | AGE | | | |
|---|---------|---------|-------|-------|-----|--|
| TOP 3 BOX RELEVANT | NOV '21 | MAY '21 | 25-34 | 35-44 | 45+ | |
| I'm concerned about COVID 19 and do not wish to pursue employment until that threat is reduced. | 29% | 26% | 29% | 27% | 30% | |
| I've been ill and my health has taken priority over looking for work. | 28% | 21% | 22% | 28% | 35% | |
| My industry is still suffering from the effects of the pandemic, and there just aren't enough good jobs available. | 26% | 28% | 22% | 25% | 33% | |
| The need to be home and care for children or others in my family has made it difficult or impossible to search for full time employment, right now. | 24% | 24% | 24% | 25% | 24% | |
| Others in my family are making enough money now, that working full time is not as critical for me as it was before. | 23% | 23% | 25% | 22% | 20% | |
| I've found that wages for my skills are not competitive, so I'm not anxious to go back until they increase. | 18% | 19% | 18% | 22% | 14% | |
| I'm more focused on acquiring new skills, education or training before I re-enter the job market. | 17% | 23% | 16% | 21% | 14% | |





| TOD 2 DOV DELEVANT | TOTAL | TOTAL | PREVIOUS COMPENSATION | | | | | |
|---|-------|---------|-----------------------|---------------|---------------|--------|--|--|
| TOP 3 BOX RELEVANT | | MAY '21 | <\$25K | \$25K-\$49.9K | \$50K-\$74.9K | \$75K+ | | |
| I'm concerned about COVID 19 and do not wish to pursue employment until that threat is reduced. | 29% | 26% | 30% | 32% | 28% | 9% | | |
| I've been ill and my health has taken priority over looking for work. | 28% | 21% | 24% | 35% | 26% | 18% | | |
| My industry is still suffering from the effects of the pandemic, and there just aren't enough good jobs available. | 26% | 28% | 20% | 29% | 35% | 23% | | |
| The need to be home and care for children or others in my family has made it difficult or impossible to search for full time employment, right now. | 24% | 24% | 24% | 28% | 16% | 23% | | |
| Others in my family are making enough money now, that working full time is not as critical for me as it was before. | 23% | 23% | 24% | 25% | 14% | 23% | | |
| I've found that wages for my skills are not competitive, so I'm not anxious to go back until they increase. | 18% | 19% | 15% | 23% | 14% | 18% | | |
| I'm more focused on acquiring new skills, education or training before I re-enter the job market. | 17% | 23% | 15% | 17% | 16% | 32% | | |





| TOP 3 BOX RELEVANT | | TOTAL | INDUSTRY PREVIOUSLY WORKED IN | | | | | | |
|---|-----|---------|-------------------------------|---------------------------------|-----------------|--------|-------------------------|---------------|--|
| | | MAY '21 | Construction | Trade/Transpor tation/Utilities | Health Services | Retail | Leisure/ Hospitality | Manufacturing | |
| I'm concerned about COVID 19 and do not wish to pursue employment until that threat is reduced. | 29% | 26% | 14% | 22% | 30% | 37% | 25% | 30% | |
| I've been ill and my health has taken priority over looking for work. | 28% | 21% | 18% | 28% | 30% | 27% | 17% | 26% | |
| My industry is still suffering from the effects of the pandemic, and there just aren't enough good jobs available. | 26% | 28% | 32% | 11% | 17% | 31% | 25% | 30% | |
| The need to be home and care for children or others in my family has made it difficult or impossible to search for full time employment, right now. | 24% | 24% | 18% | 22% | 35% | 21% | 17% | 17% | |
| Others in my family are making enough money now, that working full time is not as critical for me as it was before. | 23% | 23% | 18% | 28% | 13% | 27% | 17% | 17% | |
| I've found that wages for my skills are not competitive, so I'm not anxious to go back until they increase. | 18% | 19% | 18% | 28% | 9% | 19% | 8% | 13% | |
| I'm more focused on acquiring new skills, education or training before I re-enter the job market. | 17% | 23% | 9% | 22% | 4% | 17% | 17% | 13% | |





Making Ends Meet: The COVID Unemployed Have Been Most Apt To Tap Into Pandemic Incentives or Stimulus Payments and Savings To Get By

PERCENTAGE TAPPING INTO EACH SOURCE

(Green Avg denotes percentage of income provided by each source among those using these sources)

Utilizing incentives or stimulus payments received during the pandemic

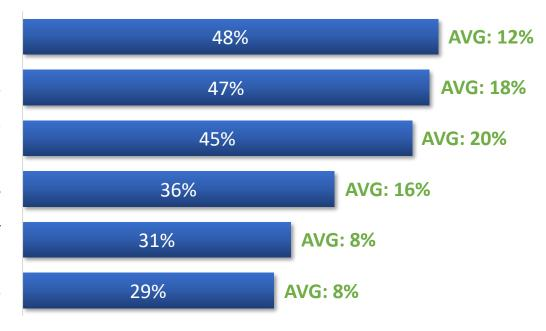
Tapping savings or investments

Utilizing income from a spouse or member of the immediate household

Using unemployment insurance benefits

Receiving loans or gifts from other family members or friends

Utilizing other government programs or incentives



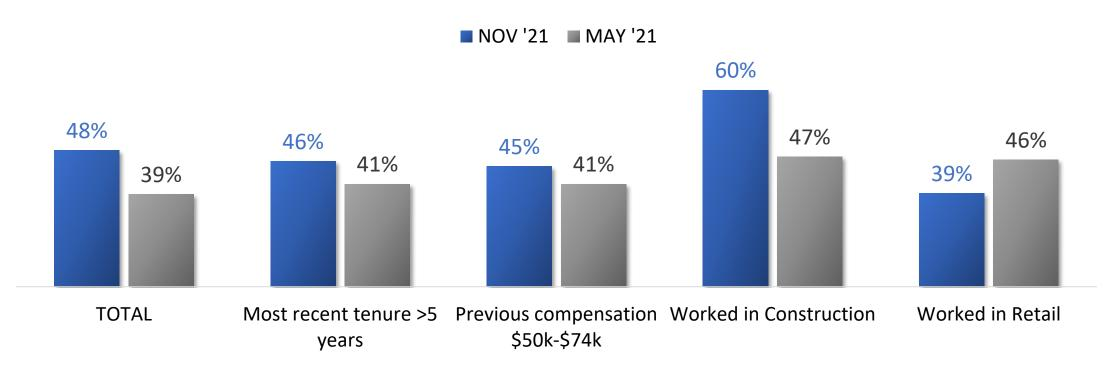




Less Than Half are Anxious to Go Back to Work

"I want to return to full time work as soon as possible."

TOP 3 BOX AGREEMENT

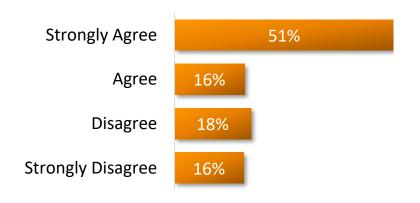






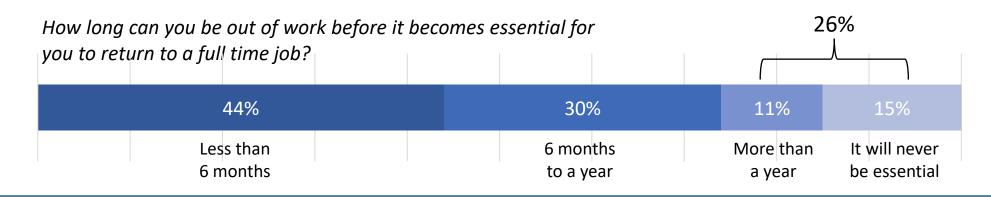
And They Are In No Hurry To Do So

It is essential to return to a full time job as soon as possible.



TOP 3 BOX AGREEMENT









A Third Want To and Expect To Switch Industries

TOP 3 BOX AGREEMENT

"For my next job, I prefer to work in a different industry than the one that I last worked in."

| NOV '21, | |
|----------|--|
| 32% | |
| MAY '21, | |
| 30% | |

Q. If you plan to return to work, how likely are you to change industries?

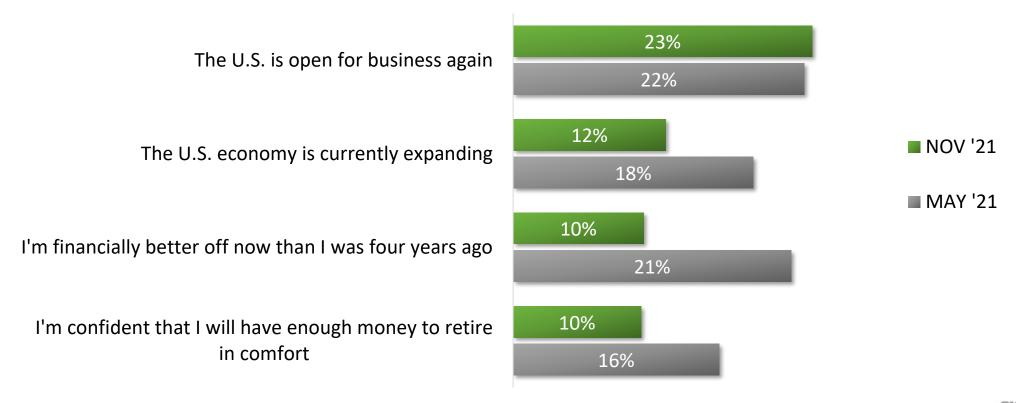
| TOTA | TOTAL | INDUSTRY PREVIOUSLY WORKED IN | | | | | | | | |
|------------------|----------------------|--|-----------------|--------|-------------------------|---------------|-----|--|--|--|
| | NOV '21 Construction | Trade/ Transportation/ Utilities | Health Services | Retail | Leisure/ Hospitality | Manufacturing | | | | |
| TOP 3 BOX LIKELY | 29% | 30% | 32% | 31% | 30% | 46% | 21% | | | |





A Bleaker Perception of the Economy: More than ¾ Still Feel that the Country is NOT Open for Business

TOP 3 BOX AGREEMENT

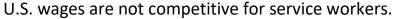






Other Factors and Attitudes Influencing the COVID Unemployed

TOP 3 BOX AGREEMENT



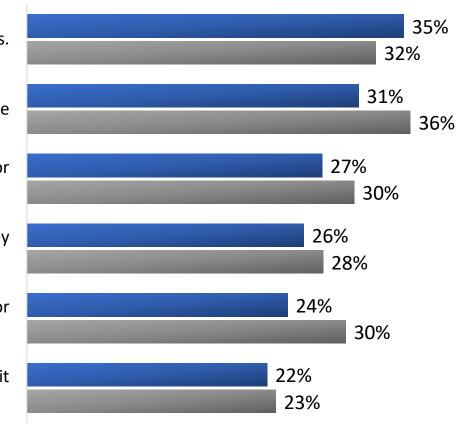
Parents, particularly mothers, cannot work because closures or shortened hours at schools and daycare require them to stay home and watch their children.

The jobs available right now are too low paying or low skilled for people like me.

There are a lot of people who are not looking for work because they can do almost or just as well, collecting unemployment benefits

The jobs that are available right now offer few opportunities for promotions, raises or opportunities for advancement.

Too many good jobs have moved overseas, and that is making it difficult for Americans to find work.



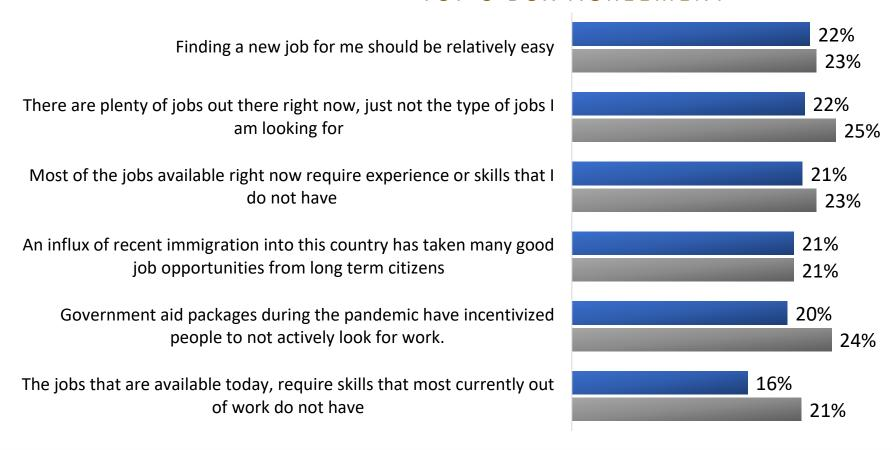






Other Factors and Attitudes Influencing the COVID Unemployed

TOP 3 BOX AGREEMENT



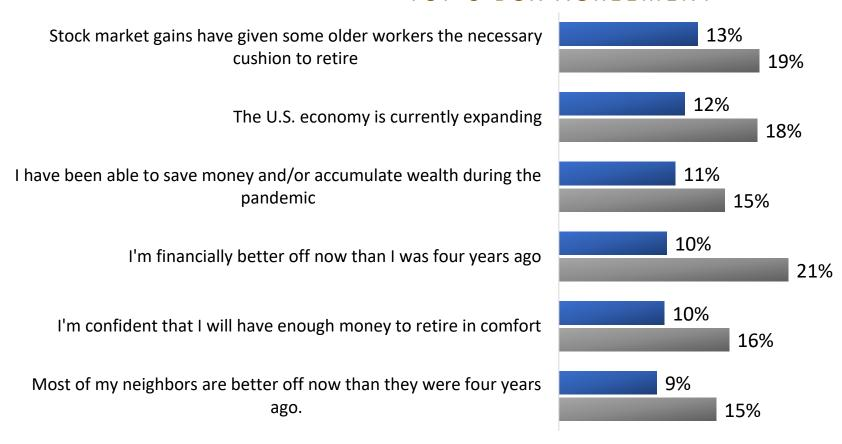






Other Factors and Attitudes Influencing the COVID Unemployed

TOP 3 BOX AGREEMENT

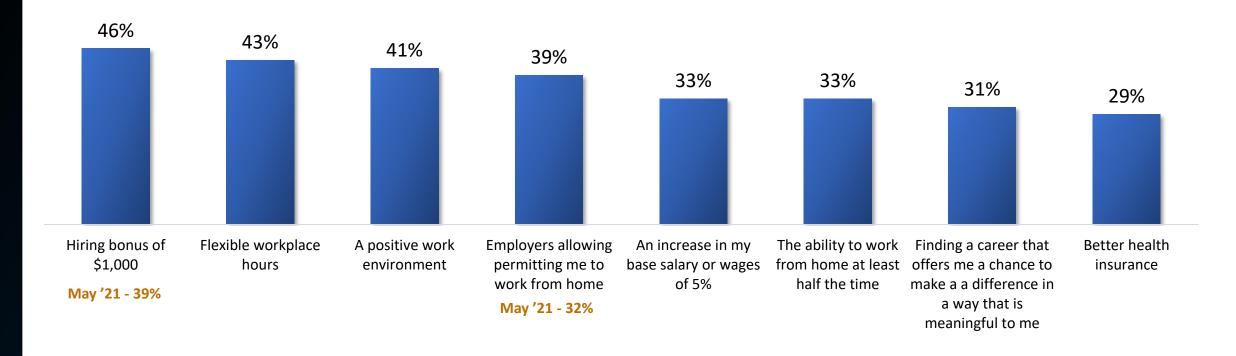






Here's What's Most Apt to Bring them Back

Q. Which of the following, if any, would increase your urgency to return to full time employment?



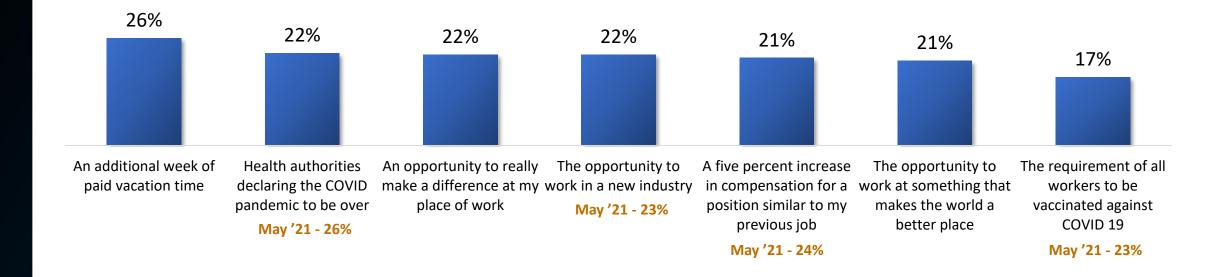




HELP :

Here's What's Most Apt to Bring the Unemployed Back to Work

Q. Which of the following, if any, would increase your urgency to return to full time employment?



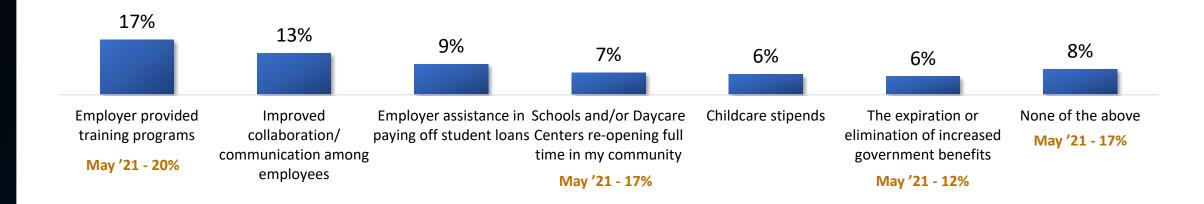






Here's What's Most Apt to Bring the Unemployed Back to Work

Q. Which of the following, if any, would increase your urgency to return to full time employment?

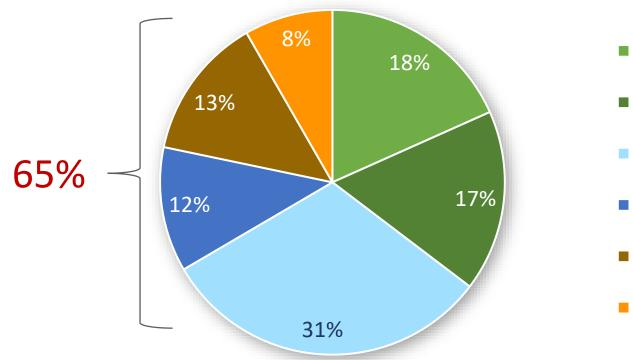






Nearly Two Thirds Don't Expect To Be Back Soon

Q. When do you expect to be back at work full time?



- In November of 2021
- In December of 2021
- Between January and March of 2022
- Between April and June of 2022
- In the second half of 2022
- Never

